PLEASE CAREFULLY READ THE SEPARATE HEALTH AND SAFETY PRECAUTIONS BOOKLET INCLUDED WITH THIS PRODUCT BEFORE USING YOUR NINTENDO® HARDWARE SYSTEM, GAME CARD OR ACCESSORY. THIS BOOKLET CONTAINS IMPORTANT HEALTH AND SAFETY INFORMATION.

IMPORTANT SAFETY INFORMATION: READ THE FOLLOWING WARNINGS BEFORE YOU OR YOUR CHILD PLAY VIDEO GAMES.

WARNING - Seizures

- Some people (about 1 in 4000) may have seizures or blackouts triggered by light flashes or patterns, such as while watching TV or playing video games, even if they have never had a seizure before.
- Anyone who has had a seizure, loss of awareness, or other symptom linked to an epileptic condition should consult a doctor before playing a video game.
- Parents should watch when their children play video games. Stop playing and consult a doctor if you or your child have any of the following symptoms:

Convulsions Eye or muscle twitching Altered vision Involuntary movements Loss of awareness Disorientation

- To reduce the likelihood of a seizure when playing video games:
 - 1. Sit or stand as far from the screen as possible.
 - 2. Play video games on the smallest available television screen.
 - 3. Do not play if you are tired or need sleep.
 - Play in a well-lit room.
 - 5. Take a 10 to 15 minute break every hour.

▲WARNING - Radio Frequency Interference

The Nintendo DS can emit radio waves that can affect the operation of nearby electronics, including cardiac pacemakers.

- Do not operate the Nintendo DS within 9 inches of a pacemaker while using the wireless feature.
- If you have a pacemaker or other implanted medical device, do not use the wireless feature of the Nintendo DS without first consulting your doctor or the manufacturer of your medical device.
- Observe and follow all regulations and rules regarding use of wireless devices in locations such as
 hospitals, airports, and on board aircraft. Operation in those locations may interfere with or cause
 malfunctions of equipment, with resulting injuries to persons or damage to properly.

▲WARNING - Repetitive Motion Injuries and Eyestrain

Playing video games can make your muscles, joints, skin or eyes hurt after a few hours. Follow these instructions to avoid problems such as tendinitis, carpal tunnel syndrome, skin irritation or eyestrain:

- Avoid excessive play. It is recommended that parents monitor their children for appropriate play.
- . Take a 10 to 15 minute break every hour, even if you don't think you need it.
- When using the stylus, you do not need to grip it tightly or press it hard against the screen. Doing so
 may cause fatigue or discomfort.
- If your hands, wrists, arms or eyes become tired or sore while playing, stop and rest them for several hours before playing again.
- If you continue to have sore hands, wrists, arms or eyes during or after play, stop playing and see a doctor.

▲WARNING - Battery Leakage

The Nintendo DS contains a rechargeable lithium ion battery pack. Leakage of ingredients contained within the battery pack, or the combustion products of the ingredients, can cause personal injury as well as damage to your Nintendo DS.

If battery leakage occurs, avoid contact with skin. If contact occurs, immediately wash thoroughly with soap and water. If liquid leaking from a battery pack comes into contact with your eyes, immediately flush thoroughly with water and see a doctor.

To avoid battery leakage:

- Do not expose battery to excessive physical shock, vibration, or liquids.
- . Do not disassemble, attempt to repair or deform the battery.
- · Do not dispose of battery pack in a fire.
- . Do not touch the terminals of the battery, or cause a short between the terminals with a metal object.
- · Do not peel or damage the battery label.

The official seal is your assurance that this product is licensed or manufactured by Nintendo. Always look for this seal when buying video game systems, accessories, games and related products.

Nintendo deas not license the sale or use of products whether the Official Nintendo Seal

THIS GAME CARD WILL WORK ONLY WITH THE NINTENDO DS™ VIDEO GAME SYSTEM.

(Nintendo

ALL RIGHTS, INCLUDING THE COPYRIGHTS OF GAME, SCENARIO, MUISIC AND PROGRAM, RESERVED BY MINTENDO.

@2004-2005 NINTENDO.

CO-DEVELOPED BY INTELLIGENT SYSTEMS

TM, ® AND THE NINTENDO DS LOGO ARE TRADEMARKS OF NINTENDO. ©2005 NINTENDO, ALL RIGHTS RESERVED.

WA HAH HAH HAH!

I'm filthy, dirty, gut-churningly rich!!! It's all thanks to WarioWare, Inc's success! That still hasn't stopped me from swiping stuff. Just the other day, I pilfered a couple of portable game systems! Well, then I fell and dropped them down a manhole. This old guy popped out and asked me if I dropped those two systems or this other system I'd never seen before. I lied and took them both!

ARRRGGG!

How do I work this thing?! It's got two screens! Wait...I can use this weird little stick on the screen to play! This is actually fun! I've got it—I'll trick people to make me a bunch of microgames for free, and then I'll sell 'em to the masses. With two screens, I'll make twice as much money! CHA-CHING!

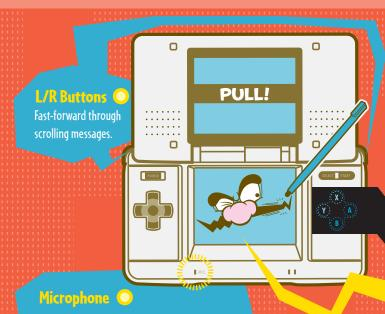
TOUCH IT!

The screen, that is! Grab a stylus and poke, rub, and scratch the screen to play my glorious microgames! If you see a kitty, poke it! If you see a genie lamp, rub it! It's so easy, even a chump could figure it out—I'm a GENIUS!!!



HERE'S HOW TO PLAY!

Blow into this thing to play Mike's microgames!





When you want to take a break to scarf down some tacos or something, just shut the Nintendo DS, and it'll take a nap! To wake it up, just open it up again and you can pick up where you left off!



Pause

Press START or press up on the + Control Pad to pause the game. You never know when you need to take a second to extract a nose nugget!

You don't use the A, B, X, or Y Buttons, so quit pressing 'em!

KNOCK IT OFF!

Get your grubby hands off of the Touch Screen! Whaddya think the stylus is for?! USE iT!

Quit bangin' on the Touch Screen! Unless you wanna break it... If so, go right ahead!

Stop touching the top screen. iT WON'T WORK!

Touch Screen

This is where the magic happens. Touch it with the stylus to play microgames.





HI, I'M MONA!

Wario got a little overexcited and had to take a breather! It's a good thing, too—he has a tendency to spray it and not say it! I'm taking over from here!

Whoa there! Before you can play, make sure your Nintendo DS is turned off. Then, pop in the WarioWare: Touched! Game Card. When you turn the power on, you'll see the health and safety warning screen pictured over there on the right. Tap on the Touch Screen to get to the system menu.

* Hold the POWER Button down to shut down your Nintendo DS.

Go ahead and tap the WarioWare: Touched! icon on the system screen. After a short intro movie, you'll be at the title screen.

If you keep your DS system set to auto mode, you can skip this last step, For more info, just check out pages 33 and 46 of the Nintendo DS User's Manual.



When you get to the title screen, tap START on the Touch Screen.



You're almost ready to play, but first you've got to tell the game whether you're right- or left-handed. The way you play the game depends on your answer, so don't try to be sneaky and pick the wrong hand!

Once you've decided, tap OK!









The first time you play, you'll get to jam with Wario's weird microgames! Finish that, and you'll end up back at the main Games area.

As soon as you get back, a cab will drive by and drop off some more people for you to play with. Just tap a character and then Start to play their stage!

As you finish stages and more characters get dropped off, the main area will get pretty crowded. If people start to wander off, tap Arrange to get them back in line!



If you want to change your game options or watch an epilogue movie, tap the Options icon! You can also erase your game data, but be careful: if you choose to erase your data, you'll lose all your progress forever! Remember that the game saves your progress automatically.

Options

MENUS

This is the Games area—you can play each character's microgame stage here. Everybody's microgames are played differently!

Game

Albu

With the Album, you can pick a microgame that you've played before and try to beat your best score. Play and practice any game you've already played as many times as you want.

Store your souvenirs here in the Toy Room!



SOUVENIRS

TOY ROOM

You'll earn a fun and weird souvenir each time you beat a boss stage or complete an Album, but you never know which one you'll get. If you see Orbulon's Oinker flash, **give it a tap!**

The Toy Room solves all your souvenir storage needs—just tap a souvenir to play with it! Remember that you can move souvenirs between the Toy Room and the Games area anytime you want.



Pleu Ron 2

Rouge Rouge

Tap the Move icon while you're in a Toy Room...

...to throw your souvenir to the Games area and play with it there!



Tap a souvenir to play with it!



I may work as a pizza-delivery diva
by day, but I also play the bass in the hardestrockin' band in the city—Mona and the Hot Slices!
Our first gig is today at the famous Hawt House!
Come check us out...we're going



Cute Cuts



My Cute Cuts are easy to play: just make quick slices across the screen. Simple, right? It's a lot like jamming on a bass!



to, like, totally ROCK!





If you thought I had some wicked dance moves, my family will blow your mind.

Trust me, you DO NOT wanna throw down with my family in a Disco Dance Off!





JIMMY T.



Dance Ord Rub

In my microgames, all you gotta do is rub the Touch Screen the right way!





RED

People call me Red. Well, at least my friend Ashley does. She's a pretty wicked sorcerer. We live in this big creepy mansion. While Ashley's brewing up potions and studying spells, I spend most of my time hanging out, collecting ingredients for Ashley, and poking stuff with my pitchfork.







"All you have to do is drag stuff around.

Even you can do that."

In Ashley's microgames, you've

In Ashley's microgames, you've usually got to grab something and slide it somewhere. You better do it fast, or Ashley will freak out on you! I'm not even kidding.

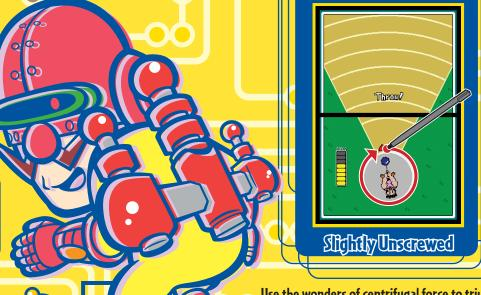




My labor of mechanical love is finally complete!

I call it the "Tri-phonic Undulating Nanobot Automaton," or TUNA! With my brilliant TUNA, I can transform an apple core back to its original deliciousness!

I have hypothesized that **TUNA** will allow me to live for at least another 437 years, during which time I can experiment continuously...while traveling in my flying car...in space.



Use the wonders of centrifugal force to triumph over my scientifically challenging microgames!

Simply plant your stylus firmly on the Touch Screen and spin and rotate it with vigor!







I am Mike. My highly advanced karaoke software was designed to keep the party bumping, but all I do is clean Dr. Crygor's laboratory.

I was built to ROCK THE MIC, not

ROCK THE MOP!

Urge to host...
party...
overpowering system...

Mic Rocking

Head microphones are go!

CD, vinyl, tape, and 8-track players are fully operational!

Blow into the microphone to win my microgames!





MIKE



36-Volt Man! It comes out tomorrow!!!

18-Volt: Word!

9-Volt: New games are cool, but they still don't rock as hard as old-school Nintendo games! That's why we've made our microgame stage all about...

Both: Retro Action!

9-Volt: It's guaranteed to make you freak out!

18-Volt: Word!

Our Nintendo microgames are just like the originals, except you play 'em with the Touch Screen!





Stouter than an iron burrito...
Studlier than a snow tire...
Faster than a galloping mule!
He is...er...l am...

Waaaaaaaaaaaaario-Man!

What?! You want me to help you cross the street?! Bwaaaah!

Do I wear shiny armor? Do I ride a white stallion? You're
barking up the wrong fire hydrant, old lady!



Super Zero

You never know what kind of touch technique you'll have to use in my bold and spicy Super Zero mix!





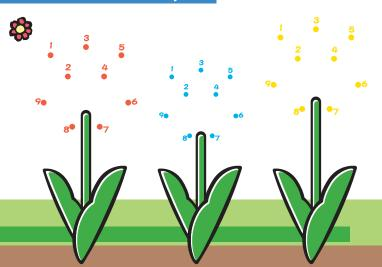
I planted flowers in the garden with my dog, Shadow.



The ninja spirit is strong in Shadow—maybe he'll connect



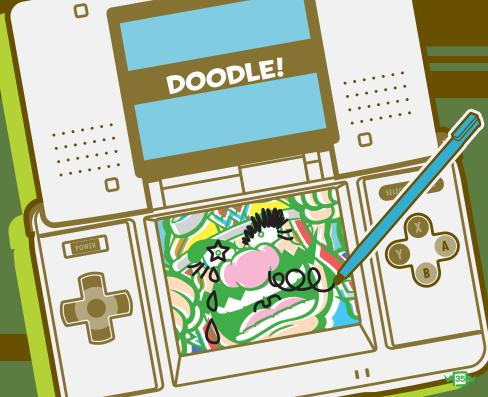
the dots to make the flowers grow!







My game is a smash hit! This shouldn't surprise anyone—it's the brainchild of me, the greatest video game designer in the history of everything! So, all that money the game is making is MINE MINE! But everyone is conniving against me, saying, "We designed your microgames! We want to get paid!" AARGH! They didn't do SQUAT! They're not getting anything! WHA?! HEY, quit doodling on my gorgeous, yet manly, face!!!



Important Legal Information

Copying of any video game for any Nintendo system is illegal and is strictly prohibited by domestic and international intellectual property laws. "Back-up" or "archival" copies are not authorized and are not necessary to protect your software. Violators will be prosecuted.

This video game is not designed for use with any unauthorized copying device or any unlicensed accessory. Use of any such device will invalidate your Nintendo product warranty. Nintendo (and/or any Nintendo licensee or distributor) is not responsible for any damage or loss caused by the use of any such device. If use of such device causes your game to stop operating, disconnect the device carefully to avoid damage and resume normal game play.

If your game ceases to operate and you have no device attached to it, please contact Nintendo Customer Service (see below).

The contents of this notice do not interfere with your statutory rights.

This booklet and other printed materials accompanying this game are protected by domestic and international intellectual property laws.

For further information or assistance, please contact: Nintendo Consumer Service www.nintendo.com or call 1-800-255-3700 (U.S. and Canada)

Warranty & Service Information

You may need only simple instructions to correct a problem with your product. Try our web site at www.nintendo.com or call our Consumer Assistance Hotline at 1-800-255-3700, rather than going to your retailer. Hours of operation are 6 a.m. to 7 p.m., Pacific Time, Monday - Sunday (times subject to change). If the problem cannot be solved with the troubleshooting information available on-line or over the telephone, you will be offered express factory service through kintendo or referred to the nearest NINTENDO AUTHORIZED REPAIR CENTER. Please do not send any products to Nintendo without contacting us first.

HARDWARE WARRANTY

Nintendo of America Inc. ("Nintendo") warrants to the original purchoser that the hardware product shall be free from defects in material and workmaship for twelve (12) months from the date of purchase. If a defect covered by this worranty occurs during this warranty period, Nintendo or a NINTENDO AUTHORIZED REPAIR CENTER will repair the defective hardware product or component, free of charge. The original purchaser is entitled to this warranty only if the date of purchase is registered at point of sale or the consumer can demonstrate, to Nintendo's satisfaction, that the product was purchased within the last 12 months.

GAME & ACCESSORY WARRANTY

Nintendo warrants to the original purchaser that the product (games and accessories) shall be free from defects in material and workmanship for a period of three (3) months from the date of purchase. If a defect covered by this warranty occurs during this three (3) month warranty period, Nintendo or a NINTENDO AUTHORIZED REPAIR CRINTER will repair the defective product, free of charge.

SERVICE AFTER EXPIRATION OF WARRANTY

Please try our web site at www.nintendo.com or call the Consumer Assistance Holline at 1-800-255-3700 for troubleshooting information and/or referral to the nearest NINTENDO AUTHORIZED REPAIR CENTER. In some instances, it may be necessary for you to ship the complete product, FREIGHT PREFAID AND INSURED FOR LOSS OR DANAGE, to the nearest service location. Please do not send any products to Minor without contacting us first.

WARRANTY LIMITATIONS

THIS WARRANTY SHALL NOT APPLY IF THIS PRODUCT: (a) IS USED WITH PRODUCTS NOT SOLD OR LICENSED BY NINTENDO (INCLUDING, BUT NOT LIMITED TO, NON-LICENSED GAME ENHANCEMENT AND COPIER DEVICES, ADAPTERS, AND POWER SUPPLIES; (b) IS USED FOR COMMERCIAL PURPOSES (INCLUDING RENTAL); (c) IS MODIFIED OR TAMPERED WITH; (d) IS DAMAGED BY NEGLIGENCE, ACCIDENT, UNREASONABLE USE, OR BY OTHER CAUSES UNRELATED TO DEFECTIVE MATERIALS OR WORKMANSHIP; OR (c) HAS HAD THE SERIAL NUMBER ALTERED, DEFACED OR REMOVED.

ANY APPLICABLE IMPLIED WARRANTIES, INCLUDING WARRANTIES OF MERCHANTABILITY AND FITNESS. FOR A PARTICULAR PURPOSE, ARE HEREBY LIMITED IN DURATION TO THE WARRANTY PERIODS DESCRIBED ABOVE (12 MONTHS OR 3 MONTHS, AS APPLICABLE). IN NO EVENT SHALL NINTENDO BE LIABLE FOR CONSEQUENTIAL OR INCIDENTAL DAMAGES RESULTING FROM THE BREACH OF ANY IMPLIED OR EXPRESS WARRANTIES. SOME STATES DO NOT ALLOW LIMITATIONS ON HOW LONG AN IMPLIED WARRANTY LASTS OR EXCLUSION OF CONSEQUENTIAL OR INCIDENTAL DAMAGES. SO THE ABOVE LIMITATIONS MAY NOT APPLY TO YOU.

This warranty gives you specific legal rights. You may also have other rights which vary from state to state or province to province.

Nintendo's address is: Nintendo of America Inc., P.O. Box 957, Redmond, WA 98073-0957 U.S.A.

This warranty is only valid in the United States and Canada.

NEED HELP WITH INSTALLATION, MAINTENANCE OR SERVICE?

NINTENDO CUSTOMER SERVICE WWW.NINTENDO.COM



